

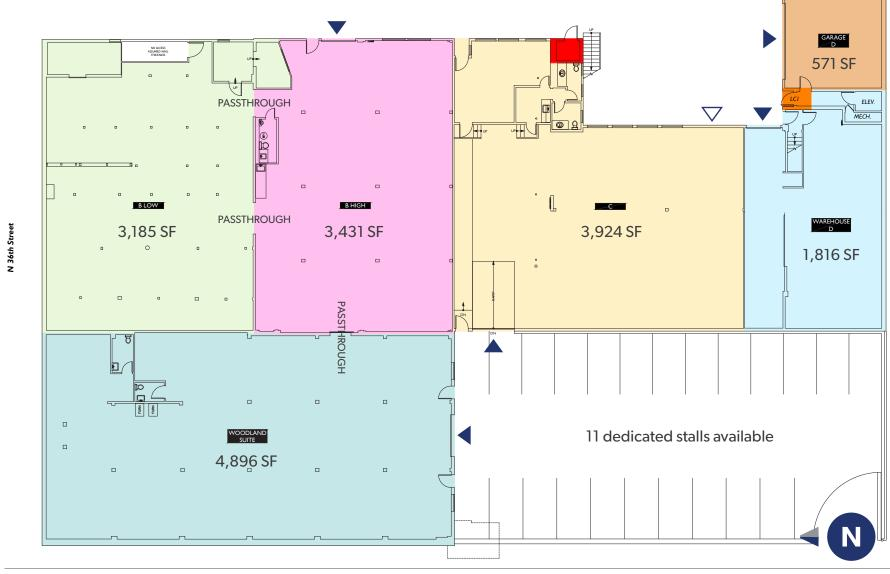
$MRH\ BUILDING \ | \ {\tiny 1103-1109\ N\ 36th\ St} \\ Seattle,\ WA$

ALL SPACES AVAILABLE NOW

SUITE	SF	ТҮРЕ	APPROX. CLEAR HEIGHT	LOADING	BASE RENT	AVAILABLE NOW
Garage D	571 SF	Industrial	13′	1 Grade Level	Call brokers for rates	Now
Warehouse D	1,816	Industrial	14′	1 Grade Level	Call brokers for rates	Now
B Low	3,185	Industrial	8′	1 Grade Level	Call brokers for rates	6/1/24 (or potentially sooner)
B High	3,431	Industrial	11′	1 Grade Level	Call brokers for rates	6/1/24 (or potentially sooner)
С	3,924	Industrial	11′ - 15′	1 Grade Level	Call brokers for rates	6/1/24 (or potentially sooner)
Woodland Suite	4,896	Industrial	9′	1 Grade Level	Call brokers for rates	6/1/24 (or potentially sooner)
Office D	2,530	Office	Typical	-	Call brokers for rates	Now



$MRH\ BUILDING \ | \ {\tiny 1103-1109\ N\ 36th\ St} \\ Seattle,\ WA$



▲ Grade level door

A Potential to add loading door





$MRH\ BUILDING \ | \ {\tiny 1103-1109\ N\ 36th\ St} \\ Seattle,\ WA$

2,530 SF

Office space: 2,530 SF

Renovated office area

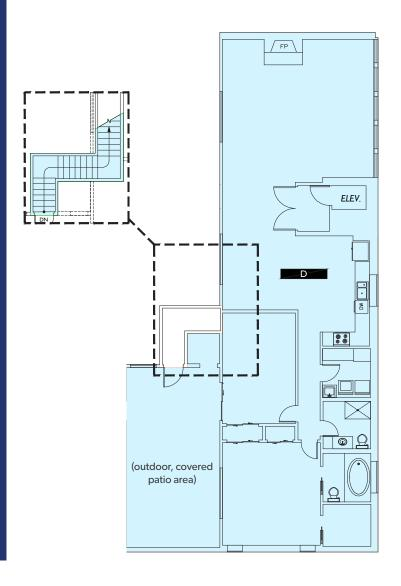
Large windows, lots of natural light

Unit includes full kitchen, shower, laundry, storage, and restrooms

Outdoor, covered patio area

Elevator and stair access

Available now



SHANE MAHVI (206) 336-5338 smahvi@andoverco.com BRIAN BRUININKS, CCIM (206) 336-5324 bbruininks@andoverco.com












SHANE MAHVI (206) 336-5338 smahvi@andoverco.com

BRIAN BRUININKS, CCIM (206) 336-5324 bbruininks@andoverco.com



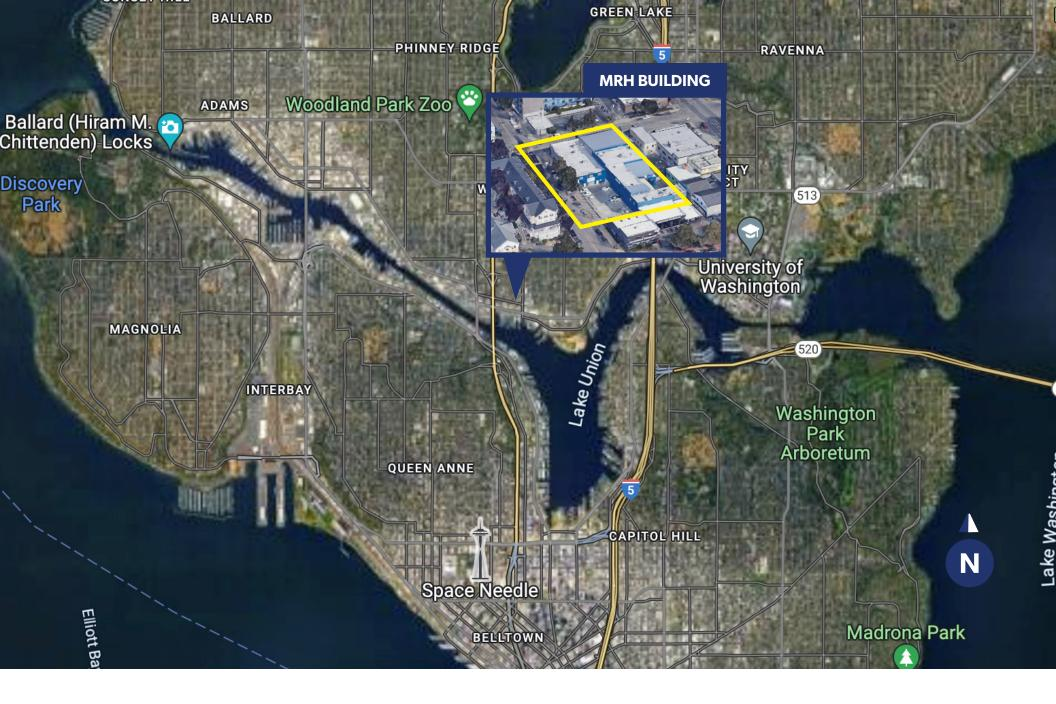






SHANE MAHVI (206) 336-5338 smahvi@andoverco.com BRIAN BRUININKS, CCIM (206) 336-5324 bbruininks@andoverco.com





SHANE MAHVI (206) 336-5338 smahvi@andoverco.com

BRIAN BRUININKS, CCIM (206) 336-5324 bbruininks@andoverco.com

